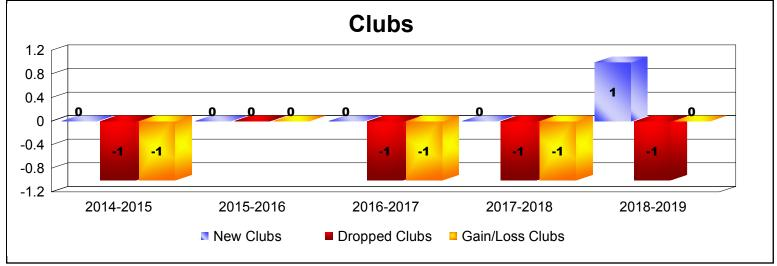
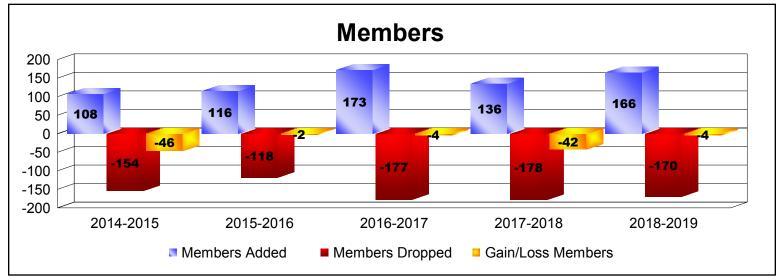
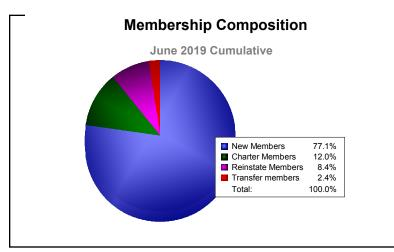
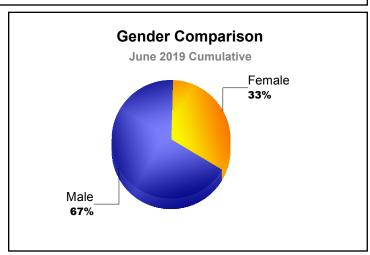
District 9 SW As of June 2019 Cumulative

Year	New Clubs	Dropped Clubs	Gain/ Loss Clubs	New Members	Charter Members	Reinstate Members	Transfer Members	Total Member Added	Total Members Dropped	Gain/ Loss Members
2014-2015	0	-1	-1	99	0	6	3	108	-154	-46
2015-2016	0	0	0	103	0	8	5	116	-118	-2
2016-2017	0	-1	-1	155	0	13	5	173	-177	-4
2017-2018	0	-1	-1	122	0	12	2	136	-178	-42
2018-2019	1	-1	0	128	20	14	4	166	-170	-4
Average	0	-1	-1	121	4	11	4	140	-159	-20









MBR0065 Page 1 of 1 10/3/2019 3:09:33PM